'EPD® Environmental Product Declaration



ACCORDING TO:

(ISO 14044:2006)

Environmental management. Life cycle assessment. Requirements and guidelines (2006).

(ISO 14025:2006)

Environmental labels and declarations. Type III environmental declarations. Principles and procedures (2006).

GPI, genaral programme instructions for the international EPD® system V3.01 (2019-09-18).

EN 15804:2012+A2:2019

Sustainability of construction works. Environmental product declarations. Core rules for the product category of construction products.


PCR 2019: 14

Construction products V1.1 (2024-12-20)

ENVIRONMENTAL PRODUCT DECLARATION

According to ISO 14025 and EN 15804:2012+A2:2019 for:

larcore® A2 6 mm 0.7/0.5 larcore® A2 14 mm 0.7/0.7 larcore® A2 14 mm 1.0/1.0





 $\textbf{Programme:} \ \textbf{The International EPD} \textbf{@ System}$

www.environdec.com

Programme operator: EPD International AB

EPD registration number: S-P-02207

Publication date: 2020/10/26

Publication validez: 2025/10/26

An EPD should provide current information and may be updated if conditions change. The stated validity is therefore subject to the continued registration and publication at www.environdeccom

Aluminium Honeycomb Panels for Architectural Envelopes





Programme information							
Programme	The International EPD® System						
Address	EPD International AB						
Addicos	Box 210 60						
	SE-100 31 Stockholm						
	Sweden						
Web address	www.environdec.com						
E-mail	info@environdec.com						

CEN EN 15804 serves as Product Category Rule (PCR)
Product Category Rules (PCR): Construction products PCR 2019:14 v1.1
The PCR review was conducted by Martin Erlandsson, IVL Swedish Research Institute, martin.erlandsson@ivl.se
Independent third-party verification of the declaration and data, according to ISO 14025:2006:
☐ EPD certification process ☒ EPD verification
Third party verifier: Lorena Pereda Pereda, Fundación Centro Tecnológico de Miranda de Ebro In the case of accredited certification bodies: Accredited by: In the case of recognized individual verifiers: Approved by: The International EPD® System
The procedure for follow-up data during EPD validity involves a third-party verifier:
□ Yes ⊠ No

The EPD owner has sole ownership, liability, and responsibility for the EPD.

EPDs within the same product category but from different programmes may not be comparable. EPDs of construction products may not be comparable if they do not comply with EN 15804. For further information about comparability, see EN 15804 and ISO 14025.







TABLE OF CONTENTS

1. F	PRODUCT-RELATED INFORMATION	4
1.1	INFORMATION ABOUT THE COMPANY	4
1.2	PRODUCT DEFINITION	6
1.3	DECLARED UNIT	9
1.4	CHEMICAL MATERIALS AND SUBSTANCE CONTENT	9
2. E	ENVIRONMENTAL PERFORMANCE-RELATED INFORMATION	11
2.1	RULES FOR DECLARING INFORMATION BY MODULE DERIVED FROM LCA STUDY	11
2.2 THI	ENVIRONMENTAL PERFORMANCE DECLARATION –MINIMUM SET OF PARAMETERS FROM ELCA STUDY	
2.3	POTENTIAL ENVIRONMENTAL IMPACTS-AGGREGATION OF INFORMATION MODULES	14
2.4	USE OF RESOURCES	18
3. A	ADDITIONAL INFORMATION	20
4. F	REFERENCES	### ### ### ### ### ### ### ### ### ##
TABL	E INDEX	
Table ²	1: Technical characteristics of the LARCORE® A2 panels	8
	2: Content information of the LARCORE® A2 6 mm 0.7/0.5 panel. Source: ALUCOIL, S.A	
	3: Content information of the LARCORE® A2 14 mm 0.7/0.7 panel. Source: ALUCOIL, S.A	
Table 4	4: Content information of the LARCORE® A2 14 mm 1.0/1.0 panel. Source: ALUCOIL, S.A	11
Table 5	5: Modules declared, geographical scope, the share of specific data (in GWP-GHG indicator), and data variation	n.12
Table 6	6: End-of-life scenario LARCORE® A2 panels	14
Table 7	7: Total impact of cradle-to-gate with modules C1-C4 and D panel LARCORE®A2 6 mm 0.7/0.5	15
Table 8	3: Total impact of cradle-to-gate with modules C1-C4 and D panel LARCORE®A2 14 mm 0.7/0.7	16
Table 9	9: Total impact of cradle-to-gate with modules C1-C4 and D panel LARCORE®A2 14 mm 1.0/1.0	17
Table '	10: Total cradle to gate impact with the C1-C4 and D modules of the LARCORE® A2 panels under the GWP-G	HG
	or (EN 15804:2012+A1:2013)	
	11: Parameters describing resource use of expressed per m², LARCORE® A2 6 mm 0.7/0.5	
	12: Parameters describing resource use of expressed per m², LARCORE® A2 14 mm 0.7/0.7	
	13: Parameters describing resource use of expressed per m², LARCORE® A2 14 mm 1.0/1.0	
Table 1	14. Other environmental information describing waste categories per m ²	20







1. PRODUCT-RELATED INFORMATION

1.1 INFORMATION ABOUT THE COMPANY

ALUCOIL® is a Spanish multinational company, with headquarters in Miranda de Ebro (Burgos-SPAIN), and part of the Alibérico Group – specialist s in the transformation and manufacture of advanced materials for building, transport, and industrial applications. ALUCOIL, with modern factories and commercial offices on four continents (Europe, Africa, America & Oceania), is a high-tech company, innovative and growth-orientated, whose cutting-edge production lines turn out the latest innovative products. ALUCOIL has been since 1996 manufacturing and transforming high-tech aluminium materials for building and construction, with more than 40 years of know-how in the aluminium field.

The A **ALUCOIL®** global product line is spread over five business units:

- Powder Coating of aluminium sheet & coil for protective and decorative applications under the brands of TERMOLAC® and DUROLAC®.
- Top Quality ACM aluminium Composite Panels commercialized internationally under the renowned brands LARSON® for architectural wall cladding and corporate image design. Metal composite options are also available in Stainless Steel, Copper, Zinc, and Anodized Aluminum.
- ALMIRR®: multi-laminate aluminium mirror panels, external grade, for concentrated solar panel arrays, and building architecture accents.
- LARCORE®: lightweight aluminium honeycomb panels. Continuous process manufactured, available up to 78.75" wide (2 meters) and in custom lengths, it is ideal as a structural wall panel for buildings, elevators, buses, ferries, RV's, and high-speed trains.
- ANOLAC ®: Corrugated aluminium sheets for roofing, walls, accent coverings, and enclosures for roofing, walls, and enclosures.



Picture 1: Installations of Alucoil, S.A. in Miranda de Ebro. Source: ALUCOIL S.A.







Product Group:	LARCORE® A2, Aluminium honeycomb panels	Date
Owner of the EPD	ALUCOIL, S.A.	05/10/2020
EPD registration number:	S-P-02207	03/10/2020

At Alibérico, we have an international calling, exporting 60% of our production to 45 countries on five continents, with the support of our own sales offices.

The Alibérico Group is an industrial and technological group very diversified in terms of product range, the sectors it serves, and geographic markets where it is present.

Starting in 1987, the Alibérico Group is an industrial and technological leader in the aluminium sector. It has grown through acquisition and creation of new businesses, becoming today a consolidated corporate structure comprising of 35 companies with factories in Spain, Portugal, Belgium, UK and Germany, commercial offices in Spain, France, Italy, Portugal, Germany, Poland, Croatia, and Morocco as well as distributor warehouses throughout Europe and North Africa.

The Group has factories in Spain, Germany, and Portugal, and sales offices in the major European Union countries and is organized in 6 areas of business.

- Coating: Coating and anodizing coils, sheets, aluminium and steel profiles, and accessories.
- Building: Composite and honeycomb panels in all types of metals. Shaped and formed metal.
- Transport: Aluminium Honeycomb Panels, for the construction of trucks, buses, and high-speed trains and ferries.
- Foil: Coating and printing of aluminium foil.
- Packaging: Containers, packaging, and household rolls of plastic and aluminium.
- Distribution: Marketing of semi-transformed aluminium products.



Picture 2: Distribution of plants of the Alibérico Group. Source: ALUCOIL S.A.








1.2 PRODUCT DEFINITION

Scope of validity: This document applies to three LARCORE® A2 Aluminium Honeycomb panels of total

thicknesses: 6, 14, and 14 mm and skin thicknesses: 0.7/0.5, 0.7/0.7, and 1.0/1.0, respectively (the last product not yet on the market). The three panels cover a standard width of 1 000, 1 250, 1500.2000 mm, and with a minimum length of 2 000 and a maximum of 14000 mm. They are manufactured by Alucoil, S.A. in its plant in Miranda de Ebro (Burgos), data from all products have been used to create the environmental product declaration. UN CPC code:4219, 4299.

Picture 3 shows the product concept under study. The understudy process flow diagram is displayed in Figure 1. This EPD is intended to be used is in a Business to Business (B2B) communication. This



Picture 3: **LARCORE® A2** Aluminium Honeycomb Panel. Source: ALUCOIL, S.A.

EPD is specific to each of the defined products and is not based on average data.

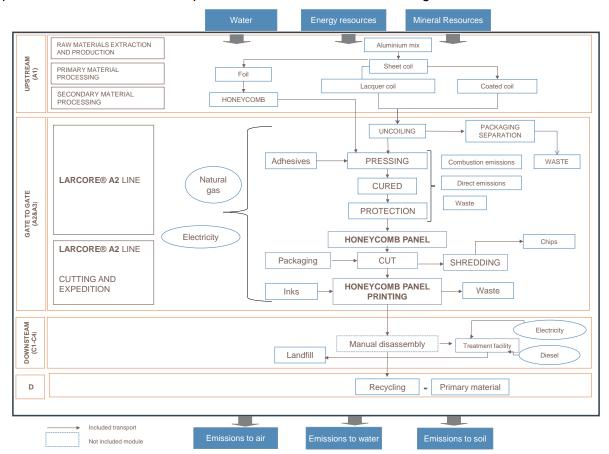


Figure 1: System boundaries of the products LARCORE® A2. Source: ALUCOIL, S.A.







Product Group: LARCORE® A2, Aluminium honeycomb panels Date Owner of the EPD ALUCOIL, S.A. 05/10/2020 S-P-02207 EPD registration number:

Product definition LARCORE® A2 is a new generation of advanced materials, based on aluminum

honeycomb technology.

LARCORE ® A2 is an aluminum honeycomb panel. Its exhaustive advanced R&D process allows for ideal applicability for projects with large modulations and limited support. It also offers 2 installation systems: Hidetech light for 6mm total thickness

panels and Hidetech Pro for 14mm total thickness panels.

Application It is a cladding panel, ideal for architectural projects that value rigidity, lightness, low

calorific value, non-toxicity, recyclability, natural ventilation type, and energy efficiency.

LARCORE® A2 is used as a suspended ventilated facade cladding.

Product certifications:

EUROPE [EN 13501-1:2007] A2-s1,d0 AUSTRALIA [AS/NZS 1530.3-1999]-[AS/NZS 3837-1998] **USA** [ASTM E84] - [NFPA285]





larcore® A2 14mm HideTech® PLUS / ETA 16-0274 larcore® A2 Metals Zinc 15mm HideTech® PLUS / ETA 16-0287

larcore* A2 14 mm HideTech* PRO - FIRE CLASS ARCHITECTURAL A2-S1,d0 (EN 13501-1)

Management certifications





ER-0726/2011



GA-2011/0356

Delivery status The panels are presented in different dimensional characteristics indicated in the Product Technical Notebook and on request (dimensions and units). For accounting purposes, a standard shipping dimension of 5 050 mm x 1 500 mm is considered for packaging elements.







Constructional data

Table 1: Technical characteristics of the LARCORE® A2 panels

	LARCORE® A2 6 MM 0.7/0.5	LARCORE® A2 14 MM 0.7/0.7	LARCORE® A2 14 MM 1.0/1.0 ¹
Panel thickness"b"	6± 0.2 [mm]	14± 0.2 [mm]	14± 0.2 [mm]
Aluminium sheet thickness "e1"	0.7 [mm]	0.7 [mm]	1.0 [mm]
Aluminium sheet thickness "e2"	0.5 [mm]	0.7 [mm]	1.0 [mm]
Aluminium Alloy	Series 5000 EN 573-3 Series 3000 EN 573-3	Series 5000 EN 573-3 Series 3000 EN 573-3	Series 5000 EN 573-3 Series 3000 EN 573-3
Panel theoretical weight	4.19 [kg/m²]	5.17 [kg/m²]	6.75 [kg/m²]
Moment of inertia (*) "I"	0.40 [cm4/m] DIN 53293	7.13 [cm4/m] DIN 53293	9.74[cm4/m] DIN 53293
Rigidity (*) "EI"	2 825 [kNcm2/m] DIN 53293	49 915 [kNcm2/m] DIN 53293	68 198[kNcm2/m] DIN 53293
Section modulus (*) "W"	1.19 [cm ³ /m] DIN 53293	10.19 [cm ³ /m] DIN 53293	13.92 [cm³/m] DIN 53293
Sound reduction "RW"	18.85 [dB] ISO 717-1	21 [dB] ISO 717-1	21.66 [dB] ISO 717-1
Acoustic insolation "RA"	19.54 [dBA] ISO 10140-2	21 [dBA] ISO 10140-2	21.56 [dBA] ISO 10140-2
Thermal resistance "R"	0.0067 [m2K/W]	0.008 [m2K/W]	0.0086 [m2K/W]
Standard width	1 000 ⁺² ₋₀ / 1 250 ⁺² ₋₀ / 1 500 ⁺² ₋₀ / 2 000 ⁺² ₋₀ [mm]	$1\ 000^{+2}_{-0}/\ 1\ 250^{+2}_{-0}/\ 1\ 500^{+2}_{-0} \ /\ 2\ 000^{+2}_{-0}\ [mm]$	$1\ 000^{+2}_{-0}$ / $1\ 250^{+2}_{-0}$ / $1\ 500^{+2}_{-0}$ / $2\ 000^{+2}_{-0}$ [mm]
Min./max. length	2 000 ⁺⁶ ₋₀ — 14 000 ⁺⁶ ₋₀ [mm]	2 000 ⁺⁶ ₋₀ — 14 000 ⁺⁶ ₋₀ [mm]	2 000 ⁺⁶ ₋₀ — 14 000 ⁺⁶ ₋₀ [mm]
Cell size "c"	1/4"/6.35 mm	1/4"/6.35 mm	1/4"/6.35 mm
Foil thickness	50 [µ]	50 [μ]	50 [μ]
(*) Value measured in the transversal a	xis		
	CORE CHARA	ACTERISTICS	
Aluminium alloy	Series 5000 EN 573-3 Series 3000 EN 573-3	Series 5000 EN 573-3 Series 3000 EN 573-3	Series 5000 EN 573-3 Series 3000 EN 573-3
Compression resistance	2.2 [MPa]	2.2 [MPa]	2.2 [MPa]
Core density	56 [kg/m³]	56 [kg/m³]	56 [MPa]
Protective primer	ok	ok	ok
·	FINIS	HES	
Coated surface	PURPA, PE, HQPE, FE (depending on finish and c	VE, and PVDF finishes in colour)	two, three, and four layers

¹This product does not yet exist on the market.







1.3 DECLARED UNIT

Declared Unit 1 square meter (1m2) of honeycomb panel element of thickness 6 mm (0.7/0.5), 14 mm

(0.7/0.7), and 14 mm (1.0/1.0), covering the following widths:1 000/1 250/1 500/2000 mm and lengths from 2 000 to 14000 mm. The conversion factors to the weight of the

panel are 4.19, 5.17, and 6.75 kg/m², respectively.

Reference lifetime The estimated lifetime of the panels is 50 years, for its expected use in the building.

1.4 CHEMICAL MATERIALS AND SUBSTANCE CONTENT

Table 2: Content information of the LARCORE® A2 6 mm 0.7/0.5 panel. Source: ALUCOIL, S.A.

	MICAL MATERIALS AND SUBSTANCES		L	_ARCORE®A2 6	6 MM 0.7/0.5	
ALL MATERIALS /COMPONENTS	SUBSTANCES	Kg/m²	%	ENVIRONMENTAL CLASISIFATION	HEALTH CLASSIFICATION	BIOGENIC CARBON Content (kg C)
Film protection	PE & natural rubber	0.093	2	no	no	0
Face ext (metal)	Lacquer Aluminium	1.91	48	no	no	0
Face int (metal)	Primer Aluminium	1.37	34	no	no	0
Honeycomb	Aluminium Foil	0.269	7	no	no	0
Adhesive	Adhesive	0.380	9	no	no	0
THEORETICAL TOTAL		4.02	100			
PACKAGING MATERIALS	SUBSTANCES	Kg/m²	% ²	ENVIRONMENTAL CLASSIFICATION	HEALTH CLASSIFICATION	BIOGENIC CARBON Content (kg C)
Board	Wood	1.14	27	no	no	0.509
Corners	Cardboard	2.7E-03	0	no	no	0.00109
	Packaging plastic	1.5E-05	0	no	no	
Sheet	Expanded polystyrene	3.4E-02	1	no	no	
	Retractable film	2.9E-06	0	no	no	
Reused	Composite canton box	0.286	7	no	no	
THEORETICAL TOTAL		1.46	35			0.510

² Weight-% (versus the product)







Product Group: LARCORE® A2, Aluminium honeycomb panels

Date Owner of the EPD ALUCOIL, S.A. 05/10/2020 EPD registration number: S-P-02207

Table 3: Content information of the LARCORE® A2 14 mm 0.7/0.7 panel. Source: ALUCOIL, S.A.

CONTENT OF CHEMICAL MATERIALS AND SUBSTANCES

LARCORE®A2 14 MM 0.7/0.7

			LANCOILE AZ 14 MIN 0.170.1							
ALL MATERIALS /COMPONENTS	SUBSTANCES	Kg/m²	%	ENVIRONMENTAL CLASISIFATION	HEALTH CLASSIFICATION	BIOGENIC CARBON Content (kg C)				
Film protection	PE & natural rubber	0.093	2	no	no	0				
Face ext (metal)	Lacquer Aluminium	1.91	38	no	no	0				
Face int (metal)	Primer Aluminium	1.91	38	no	no	0				
Honeycomb	Aluminium Foil	0.706	14	no	no	0				
Adhesive	Adhesive	0.380	8	no	no	0				
THEORETICAL TOTAL		4.02	100							
PACKAGING MATERIALS	SUBSTANCES	Kg/m²	% ³	ENVIRONMENTAL CLASSIFICATION	HEALTH CLASSIFICATION	BIOGENIC CARBON Content (kg C)				
Board	Wood	1.14	22	no	no	0.509				
Corners	Cardboard	2.7E-03	0	no	no	0.00109				
	Packaging plastic	1.5E-05	0	no	no					
Sheet	Expanded polystyrene	3.4E-02	1	no	no					
	Retractable film	2.9E-06	0	no	no					
Reused	Composite canton box	0.286	6	no	no					
THEORETICAL TOTAL		1.46	29			0.510				

³Weight-% (versus the product)







Product Group: LARCORE® A2, Aluminium honeycomb panels

Date Owner of the EPD ALUCOIL, S.A. 05/10/2020 EPD registration number: S-P-02207

Table 4: Content information of the LARCORE® A2 14 mm 1.0/1.0 panel. Source: ALUCOIL, S.A.

CONTENT OF CHEMIC	CAL MATERIALS AND SUBSTANCES									
ALL MATERIALS /COMPONENTS	SUBSTANCES	Kg/m²	%	ENVIRONMENTAL CLASISIFATION	HEALTH CLASSIFICATION	BIOGENIC CARBON Content (kg C)				
Film protection	PE & natural rubber	0.093	2	no	no	0				
Face ext (metal)	Lacquer Aluminium	1.91	38	no	no	0				
Face int (metal)	Primer Aluminium	1.91	38	no	no	0				
Honeycomb	Aluminium Foil	0.706	14	no	no	0				
Adhesive	Adhesive	0.380	8	no	no	0				
THEORETICAL TOTAL		4.02	100							
PACKAGING MATERIALS	SUBSTANCES	Kg/m²	%	ENVIRONMENTAL CLASISIFATION	HEALTH CLASSIFICATION	BIOGENIC CARBON Content (kg C)				
Board	Wood	1.14	17	no	no	0.509				
Corners	Cardboard	2.7E-03	0	no	no	0.00109				
	Packaging plastic	1.5E-05	0	no	no					
Sheet	Expanded polystyrene	3.4E-02	2	no	no					
	Retractable film	2.9E-06	0	no	no					
Reused	Composite canton box	0.286	4	no	no					
THEORETICAL TOTAL		1.46	22			0.510				

SVHC List

LARCORE® A2 panels do not contain any substance included in the Candidate List of Substances of Very High Concern (SVHC) in concentrations greater than 0.1% by weight.

2. ENVIRONMENTAL PERFORMANCE-RELATED INFORMATION

2.1 RULES FOR DECLARING INFORMATION BY MODULE DERIVED FROM LCA STUDY

This environmental statement is based on information modules and does not cover the aspects of the construction phase (A4-A5), use phase (B1-B7). This EPD is cradle to gate type with modules C1-C4 and D and is based on information modules A1- A3, C, and D.

Figure 1 defines the modular scope of the declaration and the processes studied in each module.

Module A1

Upstream stages, from cradle to gate The acquisition, production, and pre-treatment phase of the lacquered coil and epoxy coil and the manufacture of the honeycomb core.







Module A3

Product Group:	LARCORE® A2, Aluminium honeycomb panels	Date
Owner of the EPD	ALUCOIL, S.A.	05/10/2020
EPD registration number:	S-P-02207	00/10/2020

It includes the energy supply, the packaging, as well as the necessary transports in the distribution chain to the direct Alucoil supplier.

Module A2 The A2 module includes direct transport to the door to the factory and transport to managers, in the case of waste outputs.

Gate-to-gate stages, the production phase of **LARCORE® A2** panels. It begins with the entry of its components in the facilities of Alucoil, S.A., and ends when the panels leave these facilities. Module A3 includes auxiliary materials such as adhesives, energy consumption linked to the continuous process of forming/pressing, air emissions, solid waste management, and manufacture of packaging materials.

Modules C1-C4 End-of-life stage of the building, disposal phase of **LARCORE® A2** panels. Non-destructive demolition of the panels, transport to the treatment site and landfill, loading and unloading of the waste at the treatment facility, and treatment of the waste for recycling and final disposal are studied.

Module D Includes the potential for reuse, recovery, and/or recycling expressed as net loads and benefits. This module represents the environmental benefits or loads generated by the panel for being a recyclable product and discounting the content of recycled material in previous life cycles.

Table 5: Modules declared, geographical scope, the share of specific data (in GWP-GHG indicator), and data variation

	Р	RODI STA	JCT AGE	COI	ONS- NSTR TION					U	SE ST	AGE		Εľ		F LIFE STAGE	
	Raw material supply	Transport	Manufacturing	Transport	Construction-Installation process	Use	Maintenance	Repair	Replacement	Refurbishment	Operational energy use	Operational water use	Deconstruction, demolition	Transport	Waste processing	Disposal	Reuse, recovery, recycling Potential
Module	A1	A2	А3	A4	A5	B1	B2	В3	B4	B5	В6	В7	C1	C2	C3	C4	D
Modules declared	X	X	X	ND	ND	ND	ND	ND	ND	ND	ND	ND	X	X	X	X	X
Geography	EU	EU	EU ES	ND	ND	ND	ND	ND	ND	ND	ND	ND	ES EU	:U, ES		,EU, ES	EU
Specific data	25 %	>90 %	>90 %	ND	ND	ND	ND	ND	ND	ND	ND	ND	0 %	0 %	0 %	0 %	0 %
Variation- products	ND	ND	ND	ND	ND	ND	ND	ND	ND	ND	ND	ND	ND	ND	ND	ND	ND
Variation sites	ND	ND	ND	ND	ND	ND	ND	ND	ND	ND	ND	ND	ND	ND	ND	ND	ND







2.2 ENVIRONMENTAL PERFORMANCE DECLARATION –MINIMUM SET OF PARAMETERS FROM THE LCA STUDY

Allocation

The selected physical property has been m2 of panels produced to allocated the flow inputs/outputs) for 6mm and 14mm panels of the rest of the panels. To assign the yield of coils that make up the outer and inner skin of each panel, a theoretical yield based on production (84-96%) was established for each thickness of the coil/panel/face. In this way, the loss of coils due to production losses was considered for each of the skins (outer/interior) of each panel.

Cut -off criteria

There has been no cut-off conducted with the LCA study, 100% of the identified flows are considered. All data collected has been considered, as well as all available emission measurements. The infrastructure linked to the manufacturing processes, in particular machinery and facilities, has not been included.

Data quality

The quality evaluation of the generic and important data has been based on the global environmental guidelines of the UNEnvironment Global Guidance on LCA database development. The quality of data used in LCA and EPD is good.

The data has been collected by Alucoil for the production year 2019 (operation and company-specific data).

In the manufacture of the honeycomb core (A1), specific data for electrical energy consumption and secondary material content have been used.

The sources of secondary data to inventory the materials, surface coatings of the coils, and energy resources used are ecoinvent 3.6 (December 2019). The LCI data for aluminium coil production, aluminium foil production, and aluminium scrap reconditioning are taken from the report published by the European Aluminum Association (EAA, February 2018). The management of packaging and packing waste have been inventoried through the European Life Cycle Database (ELCD) v3.2 (2018).

Electricity

The Spanish electrical mix is applied to the electrical demands of the Alucoil plant, and the plant supplying the aluminium foil The national medium voltage electrical profile included in ecoinvent 3.6 is taken, which describes the Spanish production sources, the imports from Portugal and France, as well as the transmission and distribution of electricity.

Assumptions

The same LCI is used to represent surface treatments for lacquering on the coil (external skin) and treating the surface of the coil (internal skin) of the panels.

No specific information is available at the end of the life of the panels. **LARCORE® A2** panels due to their mechanical fastening system can be removed by manual operations in a deconstruction process. For this type of product (aluminium products) there is an established recycling infrastructure available worldwide, so that non-destructive disassembly is considered a technically and economically viable option.







Table 6: End-of-life scenario LARCORE® A2 panels

PROCESSES	LARCORE® A2 6 mm 0.7/0.5	LARCORE® A2 14 mm 0.7/0.7	LARCORE® A2 14 mm 1.0/1.0	UNIT
Collection process,	3.56	4.39	5.74	kg collected separately
specific by type	0.629	0.776	1.01	kg collected with mixed construction wastes
_	_	_	_	kg for re-use
Recovery system, specified by the type	3.98	4.91	6.41	kg for recycling
specified by the type	_	_	_	kg for energy recovery
Disposal specific by type	0.210	0.259	0.338	kg product or material for final disposal
Scenarios for the development of	0.126	0.155	0.203	tKm, transport from site to installation or pick-up point, 37 % load
scenarios (e.g. transport)	1.05E-02	1.29E-02	1.69E-02	tKm, transport from installation to landfill, 37 % load

Transport

Transports have been included in module A2 of: base materials, pre-products, auxiliary products, packaging and waste, and in module C2 the transports of the waste panel to the treatment plant and the landfill, through the inventory "Transport, freight, lorry 16-32 metric ton, euro5 {RER}| market for transport, freight, lorry 16-32 metric ton, EURO5 | Cut-off, U with a loading factor of 37 %.

The specific transport distance of each supplier/manager is determined through the provincial capital (national transport), country capital (international transport), or country (intercontinental transport).

2.3 POTENTIAL ENVIRONMENTAL IMPACTS-AGGREGATION OF INFORMATION MODULES

Table 7, Table 8, and Table 9 show the potential added impact of cradle-to-gate with the modules C1-C4 and D of the **LARCORE® A2** panels of 6 mm, 14 mm, and 14 mm of the total thickness, and skin thicknesses are presented:0.7/0.5, 0.7/0.7, and 1.0/1.0, respectively.

The potential environmental impacts have been evaluated for the impact categories defined in UNE-EN 15804:2012+A2:2020. The potential environmental impacts have been calculated under the EN 15804 +A2 method included in the SimaPro 9.3.0 software, based on the values of EF 3.0 (published in November 2019). Long-term emissions have been excluded from the calculation.







Product Group:

LARCORE® A2, Aluminium honeycomb panels

Owner of the EPD EPD registration number:

ALUCOIL, S.A. S-P-02207 Date 05/10/2020

Table 7: Total impact of cradle-to-gate with modules C1-C4 and D panel LARCORE®A2 6 mm 0.7/0.5

INDICATOR	UNIT	A 1	A2	А3	TOTAL A1-A3	C1	C2	C3	C4	D
GWP-fossil	kg CO2 eq.	37.3	0.984	4.62	42.9	0	0.0174	9.341E-4	1.97E-3	-25.2
GWP-biogenic	Kg CO2eq.	0.0119	4.04E-4	-2.64	-2.52	0	7.12E-6	3.07E-6	2.34E-6	-0.171
GWP-Luluc	kg CO2 eq.	0.540	7.80E-6	0.00355	0.543	0	1.38E-7	4.00E-6	2.44E-9	-0.459
GWP-total	kg CO2 eq.	37.9	0.985	1.98	40.9	0	0.0174	9.341E-4	1.98E-3	-25.9
ODP	kg CFC 11 eq.	3.26E-6	2.28E-7	3.67E-7	3.85E-6	0	4.03E-9	1.61E-10	4.46E-10	-2.01E-6
AP	mol H+ eq.	0.239	0.00341	0.0239	0.266	0	6.01E-5	9.21E-6	1.05E-5	-0.187
EP-freshwater	kg P eq.	0.00153	5.86E-7	3.52E-4	0.00188	0	1.03E-8	1.96E-8	2.97E-09	0.00111
EP-Marine	kg N eq.	0.0249	0.00109	0.00622	0.0378	0	1.93E-5	2.99E-6	3.97E-6	-0.018
EP-terrestrial	mol N eq.	0.337	0.0120	0.0494	0.399	0	2.12E-4	3.29E-5	4.37E-5	-0.243
POPC	kg NMVOC eq.	0.115	0.0328	0.0183	0.136	0	5.79E-5	8.96E-6	1.21E-5	-0.0811
ADP- minerals&metals*	kg Sb eq.	1.29E-4	5.80E-8	3.92E-6	1.33E-4	0	1.02E-9	3.30E-10	3.04E-10	-4.40E-5
ADP-fossil*	MJ	488	13.9	94.5	596	0	0.246	0.0172	0.0275	-315
WDP	m³	9.54	-0.0307	4.78	14.3	0	-5.42E-5	3.02E-4	-2.09E-6	-5.87

Acronyms

GWP-fossil = Global Warming Potential fossil fuels; GWP-biogenic = Global Warming Potential biogenic; GWP-luluc = Global Warming Potential land use and land use change; ODP = Depletion potential of the stratospheric ozone layer; AP = Acidification potential, Accumulated Exceedance; EP-freshwater = Eutrophication potential, fraction of nutrients reaching freshwater end compartment; EP-marine = Eutrophication potential, fraction of nutrients reaching marine end compartment; EP-terrestrial = Eutrophication potential, Accumulated Exceedance; POCP = Formation potential of tropospheric ozone; ADP-minerals&metals = Abiotic depletion potential for non-fossil resources; ADP-fossil = Abiotic depletion for fossil resources potential; WDP = Water (user) deprivation potential, deprivation-weighted water consumption







Product Group:

LARCORE® A2, Aluminium honeycomb panels

Owner of the EPD EPD registration number:

ALUCOIL, S.A. S-P-02207 Date 05/10/2020

Table 8: Total impact of cradle-to-gate with modules C1-C4 and D panel LARCORE®A2 14 mm 0.7/0.7

INDICATOR	UNIT	A 1	A2	А3	TOTAL A1-A3	C1	C2	C3	C4	D
GWP-fossil	kg CO2 eq.	50.0	1.270	4.62	55.9	0	0.01214	1.71E-3	2.44E-3	-31.1
GWP-biogenic	kg CO2 eq.	0.138	5.21E-4	64	-2.51	0	8.79E-6	3.99E-6	2.88E-6	-0.211
GWP-Luluc	kg CO2 eq.	0.731	9.41E-6	0.00355	0.735	0	1.70E-7	4.95E-6	3.01E-8	-0.566
GWP-total	kg CO2 eq.	50.9.	1.27	1.99	54.2	0	0.0214	0.00172	2.44E-3	-31.9
ODP	kg CFC 11 eq.	4.37E-6	2.95E-7	3.70E-7	5.04E-6	0	4.97E-9	3.25E-10	5.50E-10	-2.465E-6
AP	mol H+ eq.	0.321	0.00440	0.0240	0.349	0	7.42E-5	1.74E-5	1.29E-5	-0.231
EP-freshwater	kg P eq.	0.00206	7.56E-7	3.52E-4	0.00241	0	1.27E-8	2.46E-8	3.44E-9	-0.00137
EP-Marine	kg N eq.	0.0408	0.00141	0.00625	0.0484	0	2.38E-5	6.39E-6	4.90E-6	-0.0269
EP-terrestrial	mol N eq.	0.452	0.0155	0.0598	0.517	0	2.62E-4	7.02E-5	5.39E-5	-0.0300
POPC	kg NMVOC eq.	0.154	0.00424	0.0183	0.176	0	7.15E-5	1.91E-5	1.49E-5	-0.100
ADP- minerals&metals ⁴	kg Sb eq.	1.71E-4	7.49E-8	3.92E-6	1.75E-4	0	1.26E-9	6.56E-10	3.76E-10	-5.37E-5
ADP-fossil*	MJ	653	18.0	94.7	766	0	0.304	0.0290	0.00340	-389
WDP	m³	13.1	-0.00396	4.78	17.9	0	-6.68E-5	3.74E-4	-2.58E-6	-7.24

Acronyms

GWP-fossil = Global Warming Potential fossil fuels; GWP-biogenic = Global Warming Potential biogenic; GWP-luluc = Global Warming Potential land use and land use change; ODP = Depletion potential of the stratospheric ozone layer; AP = Acidification potential, Accumulated Exceedance; EP-freshwater = Eutrophication potential, fraction of nutrients reaching freshwater end compartment; EP-marine = Eutrophication potential, fraction of nutrients reaching marine end compartment; EP-terrestrial = Eutrophication potential, Accumulated Exceedance; POCP = Formation potential of tropospheric ozone; ADP-minerals&metals = Abiotic depletion potential for non-fossil resources; ADP-minerals&metals = Abiotic depletion for fossil resources potential; WDP = Water (user) deprivation potential, deprivation-weighted water consumption

⁴ The results of this environmental impact indicator should be used carefully as the uncertainties of these results are high or experience with the indicator is limited.







Product Group:

LARCORE® A2, Aluminium honeycomb panels

Owner of the EPD EPD registration number:

ALUCOIL, S.A. S-P-02207 Date 05/10/2020

Table 9: Total impact of cradle-to-gate with modules C1-C4 and D panel LARCORE®A2 14 mm 1.0/1.0

UNIT	A 1	A2	А3	TOTAL A1-A3	C1	C2	C3	C4	D
kg CO2 eq.	60.4	2.98	4.63	68.1	0	0.0280	1.87E-3	3.18E-3	-40.7
kg CO2 eq.	0.177	6.11E-4	-2.65	-2.47	0	1.15E-5	5.08E-6	3.77E-6	-0.276
kg CO2 eq.	0.881	1.18E-5	0.00355	0.885	0	2.22E-7	6.45E-6	3.93E-8	-0.739
kg CO2 eq.	61.5	1.49	1.99	65.2	0	0.0280	0.00188	3.19E-3	-41.7
kg CFC 11 eq.	5.28E-6	3.46E-7	3.70E-7	5.99E-06	0	6.49E-9	3.43E-10	7.19E-10	-3.24E-6
mol H+ eq.	0.387	0.00516	0.0240	0.416	0	9.68E-5	1.88E-5	1.69E-5	-0.302
kg P eq.	0.00248	8.87E-7	3.52E-04	0.00284	0	1.66E-8	3.18E-8	4.49E-9	-0.00179
kg N eq.	0.0492	0.00166	0.00625	0.0571	0	3.11E-5	6.59E-6	6.40E-6	-0.0352
mol N eq.	0.545	0.0182	0.0498	0.613	0	3.42E-4	7.25E-5	7.03E-5	-0.391
kg NMVOC eq.	0.186	0.00497	0.0183	0.209	0	9.33E-5	1.97E-5	1.94E-5	-0.131
kg Sb eq.	2.08E-4	8.79E-8	3.92E-06	2.12E-4	0	1.65E-9	6.95E-10	4.90E-10	-7.01E-5
MJ	787	21.1	94.7	903	0	0.396	0.0328	0.0444	-508
m³	15.6	-0.00465	4.78	20.4	0	-8.72E-5	4.87E-4	-3.37E-6	-9.45
	kg CO2 eq. kg CO2 eq. kg CO2 eq. kg CO2 eq. kg CFC 11 eq. mol H+ eq. kg P eq. kg N eq. mol N eq. kg NMVOC eq. kg Sb eq.	kg CO2 eq. 60.4 kg CO2 eq. 0.177 kg CO2 eq. 0.881 kg CO2 eq. 61.5 kg CFC 11 eq. 5.28E-6 mol H+ eq. 0.387 kg P eq. 0.00248 kg N eq. 0.0492 mol N eq. 0.545 kg NMVOC eq. 0.186 kg Sb eq. 2.08E-4 MJ 787	kg CO2 eq. 60.4 2.98 kg CO2 eq. 0.177 6.11E-4 kg CO2 eq. 0.881 1.18E-5 kg CO2 eq. 61.5 1.49 kg CFC 11 eq. 5.28E-6 3.46E-7 mol H+ eq. 0.387 0.00516 kg P eq. 0.00248 8.87E-7 kg N eq. 0.0492 0.00166 mol N eq. 0.545 0.0182 kg NMVOC eq. 0.186 0.00497 kg Sb eq. 2.08E-4 8.79E-8 MJ 787 21.1	kg CO2 eq. 60.4 2.98 4.63 kg CO2 eq. 0.177 6.11E-4 -2.65 kg CO2 eq. 0.881 1.18E-5 0.00355 kg CO2 eq. 61.5 1.49 1.99 kg CFC 11 eq. 5.28E-6 3.46E-7 3.70E-7 mol H+ eq. 0.387 0.00516 0.0240 kg P eq. 0.00248 8.87E-7 3.52E-04 kg N eq. 0.0492 0.00166 0.00625 mol N eq. 0.545 0.0182 0.0498 kg NMVOC eq. 0.186 0.00497 0.0183 kg Sb eq. 2.08E-4 8.79E-8 3.92E-06 MJ 787 21.1 94.7	UNIT A1 A2 A3 A1-A3 kg CO2 eq. 60.4 2.98 4.63 68.1 kg CO2 eq. 0.177 6.11E-4 -2.65 -2.47 kg CO2 eq. 0.881 1.18E-5 0.00355 0.885 kg CO2 eq. 61.5 1.49 1.99 65.2 kg CFC 11 eq. 5.28E-6 3.46E-7 3.70E-7 5.99E-06 mol H+ eq. 0.387 0.00516 0.0240 0.416 kg P eq. 0.00248 8.87E-7 3.52E-04 0.00284 kg N eq. 0.0492 0.00166 0.00625 0.0571 mol N eq. 0.545 0.0182 0.0498 0.613 kg NMVOC eq. 0.186 0.00497 0.0183 0.209 kg Sb eq. 2.08E-4 8.79E-8 3.92E-06 2.12E-4 MJ 787 21.1 94.7 903	UNIT A1 A2 A3 A1-A3 C1 kg CO2 eq. 60.4 2.98 4.63 68.1 0 kg CO2 eq. 0.177 6.11E-4 -2.65 -2.47 0 kg CO2 eq. 0.881 1.18E-5 0.00355 0.885 0 kg CO2 eq. 61.5 1.49 1.99 65.2 0 kg CFC 11 eq. 5.28E-6 3.46E-7 3.70E-7 5.99E-06 0 mol H+ eq. 0.387 0.00516 0.0240 0.416 0 kg P eq. 0.00248 8.87E-7 3.52E-04 0.00284 0 kg N eq. 0.0492 0.00166 0.00625 0.0571 0 mol N eq. 0.545 0.0182 0.0498 0.613 0 kg NMVOC eq. 0.186 0.00497 0.0183 0.209 0 kg Sb eq. 2.08E-4 8.79E-8 3.92E-06 2.12E-4 0 MJ 787 21.1 94.7 903 <	UNIT A1 A2 A3 A1-A3 C1 C2 kg CO2 eq. 60.4 2.98 4.63 68.1 0 0.0280 kg CO2 eq. 0.177 6.11E-4 -2.65 -2.47 0 1.15E-5 kg CO2 eq. 0.881 1.18E-5 0.00355 0.885 0 2.22E-7 kg CO2 eq. 61.5 1.49 1.99 65.2 0 0.0280 kg CFC 11 eq. 5.28E-6 3.46E-7 3.70E-7 5.99E-06 0 6.49E-9 mol H+ eq. 0.387 0.00516 0.0240 0.416 0 9.68E-5 kg P eq. 0.00248 8.87E-7 3.52E-04 0.00284 0 1.66E-8 kg N eq. 0.0492 0.00166 0.00625 0.0571 0 3.11E-5 mol N eq. 0.545 0.0182 0.0498 0.613 0 3.42E-4 kg NMVOC eq. 0.186 0.00497 0.0183 0.209 0 9.33E-5 k	UNIT A1 A2 A3 A1-A3 C1 C2 C3 kg CO2 eq. 60.4 2.98 4.63 68.1 0 0.0280 1.87E-3 kg CO2 eq. 0.177 6.11E-4 -2.65 -2.47 0 1.15E-5 5.08E-6 kg CO2 eq. 0.881 1.18E-5 0.00355 0.885 0 2.22E-7 6.45E-6 kg CO2 eq. 61.5 1.49 1.99 65.2 0 0.0280 0.00188 kg CFC 11 eq. 5.28E-6 3.46E-7 3.70E-7 5.99E-06 0 6.49E-9 3.43E-10 mol H+ eq. 0.387 0.00516 0.0240 0.416 0 9.68E-5 1.88E-5 kg P eq. 0.00248 8.87E-7 3.52E-04 0.00284 0 1.66E-8 3.18E-8 kg N eq. 0.0492 0.00166 0.00625 0.0571 0 3.11E-5 6.59E-6 mol N eq. 0.545 0.0182 0.0498 0.613 0 9.33E-5	UNIT A1 A2 A3 A1-A3 C1 C2 C3 C4 kg CO2 eq. 60.4 2.98 4.63 68.1 0 0.0280 1.87E-3 3.18E-3 kg CO2 eq. 0.177 6.11E-4 -2.65 -2.47 0 1.15E-5 5.08E-6 3.77E-6 kg CO2 eq. 0.881 1.18E-5 0.00355 0.885 0 2.22E-7 6.45E-6 3.93E-8 kg CO2 eq. 61.5 1.49 1.99 65.2 0 0.0280 0.00188 3.19E-3 kg CFC 11 eq. 5.28E-6 3.46E-7 3.70E-7 5.99E-06 0 6.49E-9 3.43E-10 7.19E-10 mol H+ eq. 0.387 0.00516 0.0240 0.416 0 9.68E-5 1.88E-5 1.69E-5 kg P eq. 0.00248 8.87E-7 3.52E-04 0.00284 0 1.66E-8 3.18E-8 4.49E-9 kg N eq. 0.0492 0.0182 0.0498 0.613 0 3.42E-4 7.2

Acronyms

GWP-fossil = Global Warming Potential fossil fuels; GWP-biogenic = Global Warming Potential biogenic; GWP-luluc = Global Warming Potential land use and land use change; ODP = Depletion potential of the stratospheric ozone layer; AP = Acidification potential, Accumulated Exceedance; EP-freshwater = Eutrophication potential, fraction of nutrients reaching freshwater end compartment; EP-marine = Eutrophication potential, fraction of nutrients reaching marine end compartment; EP-terrestrial = Eutrophication potential, Accumulated Exceedance; POCP = Formation potential of tropospheric ozone; ADP-minerals&metals = Abiotic depletion potential for non-fossil resources; ADP-minerals&metals = Abiotic depletion for fossil resources potential; WDP = Water (user) deprivation potential, deprivation-weighted water consumption







Product Group:

Owner of the EPD

ALUCOIL, S.A.

EPD registration number:

LARCORE® A2, Aluminium honeycomb panels

Date
05/10/2020

Table 10: Total cradle to gate impact with the C1-C4 and D modules of the **LARCORE® A2** panels under the GWP-GHG indicator (EN 15804:2012+A1:2013)

Indicator	Unit		A 1	A2	А3	TOTAL A1-A3	C 1	C2	С3	C4	D
GWP-GHG5 kg CO2 eq	Larcore®, A2 6 mm 0.7/0.5	36.7	0.977	4.37	42.1	0	0.0172	9.26 E-4	2.93E-4	-24.9	
	Larcore®, A2 14 mm 0.7/0.7	49.3	1.26	4.37	55.0	0	0.0213	1.69E-3	3.62E-4	-30.8	
	Larcore®, A2 14 mm 1.0/1.0	59.7	1.48	4.37	65.6	0	0.0278	0.00185	0.00047	-40.2	

2.4 USE OF RESOURCES

Table 11: Parameters describing resource use of expressed per m², LARCORE® A2 6 mm 0.7/0.5

LARCORE® A2 6 mm 0.7/0.5

	EARCOILE AZ 0 IIIII 0.770.5											
TOTAL												
PARAMETERS	UNIT	A 1	A2	А3	A1-A3	C1	C2	C3	C4	D		
PERE	MJ	136	0.0196	37.5	173	0	3.45E-4	2.44E-3	8.38E-6	-29.9		
PERM	MJ	27.8	-4.11E-2	3.55E-1	28.1	0	-7.24E-4	1.71E-4	-1.02E-5	-132.5		
PERT	MJ	163	-2.15E-2	37.9	201	0	-3.79E-4	2.61E-3	-1.81E-6	-162		
PENRE	MJ	517	15.0	100	632	0	2.64E-1	1.81E-2	4.44E-3	-335		
PENRM	MJ	30.4	2.02E-3	0.544	31.0	0	3.57E-5	3.64E-5	1.15E-6	-54.2		
PENRT	MJ	547	15.0	100	663	0	2.65E-1	1.81E-2	4.44E-3	-389		
SM	kg	1.37	0	0.288	1.66	0	0	0.185	6.49E-2	2.72		
RSF	MJ	ND	ND	ND	ND	0	ND	ND	ND	ND		
NRSF	MJ	ND	ND	ND	ND	0	ND	ND	ND	ND		
FW	m³	9.16	-3.09E-3	4.19	13.3	0	-5.46E-5	3.03E-4	-2.51E-7	-6.63		

PERE = Use of renewable primary energy excluding renewable primary energy resources used as raw materials; PERM = Use of renewable primary energy resources used as raw materials; PERT = Total use of renewable primary energy resources; PENRE = Use of non-renewable primary energy excluding non-renewable primary energy resources used as raw materials; PENRM = Use of non-renewable primary energy resources used as raw materials; PENRT = Total use of non-renewable primary energy resources; SM = Use of secondary material; RSF = Use of renewable secondary fuels; NRSF = Use of non-renewable secondary fuels; FW = Use of net freshwater

⁵ The indicator includes all greenhouse gases included in the total GWP, but excludes removals and emissions of biogenic carbon dioxide and biogenic carbon stored in the product. Therefore, this indicator is equal to the GWP indicator originally defined in EN 15804:2012 + A1:2013.







Product Group: LARCORE® A2, Aluminium honeycomb panels

Date Owner of the EPD ALUCOIL, S.A. 05/10/2020 S-P-02207 EPD registration number:

Table 12: Parameters describing resource use of expressed per m², LARCORE® A2 14 mm 0.7/0.7

LARCORE® A2 14 mm 0.7/0.7

					TOTAL					
PARAMETERS	UNIT	A 1	A2	A3	A1-A3	C1	C2	C3	C4	D
PERE	MJ	184	0.0252	37.5	221	0	4.26E-4	3.02E-3	1.03E-05	-36.9
PERM	MJ	38.7	-5.30E-2	3.55E-1	39.0	0	-8.94E-4	2.05E-4	-1.26E-05	-163.5
PERT	MJ	222	-2.77E-2	37.9	260	0	-4.68E-4	3.22E-3	-2.23E-06	-200
PENRE	MJ	693	19.3	100	812	0	3.26E-1	3.06E-2	5.48E-03	-441
PENRM	MJ	41.1	2.61E-3	0.544	41.7	0	4.40E-5	4.86E-5	1.42E-06	-66.9
PENRT	MJ	734	19.4	100	854	0	0.326	3.07E-2	5.48E-03	-480
SM	kg	2.00	ND	0.288	2.29	0	ND	0.160	18.01E-02	3.36
RSF	MJ	ND	ND	ND	ND	0	ND	ND	ND	ND
NRSF	MJ	ND	ND	ND	ND	0	ND	ND	ND	ND
FW	m³	12.4	-3.99E-3	4.19	16.6	0	-6.73E-5	3.76E-4	-3.09E-07	-8.18

PERE = Use of renewable primary energy excluding renewable primary energy resources used as raw materials; PERM = Use of renewable primary energy resources used as raw materials, PERT = Total use of renewable primary energy resources; PENRE = Use of non-renewable primary energy excluding non-renewable primary energy resources used as raw materials; PENRM = Use of non-renewable primary energy resources used as raw materials; PENRT = Total use of non-renewable primary energy resources; SM = Use of secondary material; RSF = Use of renewable secondary fuels; NRSF = Use of non-renewable secondary fuels; FW = Use of net freshwater

Table 13: Parameters describing resource use of expressed per m2, LARCORE® A2 14 mm 1.0/1.0

LARCORE® A2 14 mm 1.0/1.0

			_,,			0,				
					TOTAL					
PARAMETERS	UNIT	A 1	A2	A3	A1-A3	C1	C2	C3	C4	D
PERE	MJ	221	0.0296	37.5	259	0	5.56E-04	3.93E-03	1.35E-05	-18
PERM	MJ	46.3	-6.22E-02	3.55E-01	46.6	0	-1.17E-03	2.72E-04	-1.64E-05	-47
PERT	MJ	268	-3.26E-02	37.9	305	0	-6.11E-04	4.20E-03	-2.91E-06	-22
PENRE	MJ	837	22.7	100	960	0	4.26E-01	3.46E-02	7.16E-03	-54
PENRM	MJ	49.9	3.06E-03	0.544	50.4	0	5.75E-05	6.11E-05	1.86E-06	-41
PENRT	MJ	887	22.7	100	1010	0	4.26E-01	3.47E-02	7.16E-03	-58
SM	kg	2.00	ND	0.288	2.29	0	ND	0.160	1.20E-02	3.3
RSF	MJ	ND	ND	ND	ND	0	ND	ND	ND	NΙ
NRSF	MJ	ND	ND	ND	ND	0	ND	ND	ND	NI
FW	m³	14.9	-4.69E-03	4.19	19.0	0	-8.79E-5	4.89E-04	-4.05E-07	-10

PERE = Use of renewable primary energy excluding renewable primary energy resources used as raw materials; PERM = Use of renewable primary energy resources used as raw materials, PERT = Total use of renewable primary energy resources; PENRE = Use of non-renewable primary energy excluding non-renewable primary energy resources used as raw materials; PENRM = Use of non-renewable primary energy resources used as raw materials; PENRT = Total use of non-renewable primary energy resources; SM = Use of secondary material; RSF = Use of renewable secondary fuels; NRSF = Use of non-renewable secondary fuels; FW = Use of net freshwater







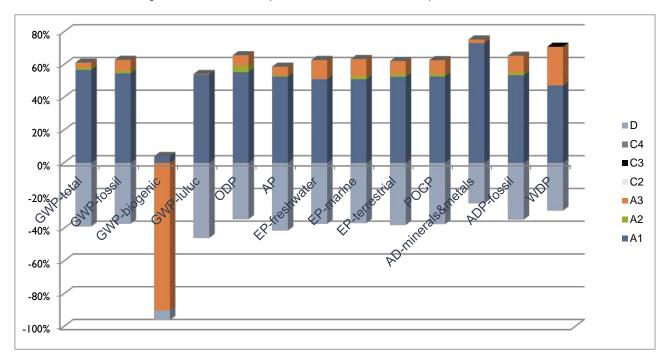
Product Group:	LARCORE® A2, Aluminium honeycomb panels	Date
Owner of the EPD	ALUCOIL, S.A.	05/10/2020
EPD registration number:	S-P-02207	00/10/2020

Table 14: Other environmental information describing waste categories per m²⁶

					TOTAL					
WASTE CATEGORIES	UNIT	A 1	A2	А3	TOTAL A1-A3	C1	C2	C3	C4	D
Hazardous waste disposed	kg	0	0	0	0	0	0	0	0	0
Non-hazardous waste disposed	kg	0	0	0	0	0	0	0	0	0
Radioactive waste disposed	kg	0	0	0	0	0	0	0	0	0
OUTPUT FLOWS										
Components for re-use	kg	0	0	0	0	0	0	0	0	0
Materials for recycling	kg	0	0	0	0	0	0	0	0	0
Materials for energy recovery	kg	0	0	0	0	0	0	0	0	0
Exported energy	MJ	0	0	0	0	0	0	0	0	0

3. ADDITIONAL INFORMATION

Figure 2: Environmental profile of the LARCORE® A2 panel 6 mm 0.7/0.5



⁶Waste treatment processes are included in the system under study







Figure 3: Environmental profile of the LARCORE® A2 panel 14 mm 0.7/0.7

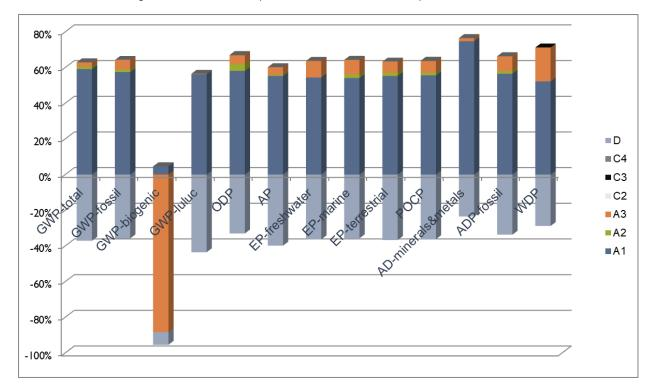
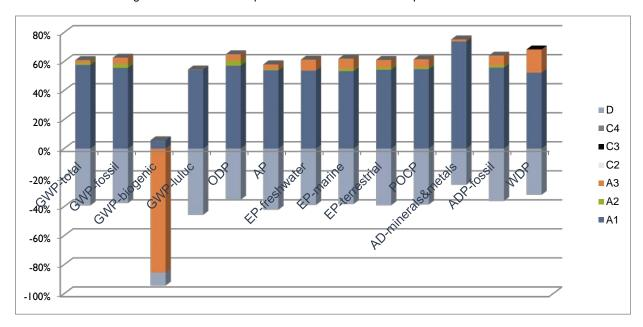


Figure 4: Environmental profile of the LARCORE® A2 panel 14 mm 1.0/1.0













Product Group:

Owner of the EPD

ALUCOIL, S.A.

EPD registration number:

Date
05/10/2020

The environmental profile of the three panels is similar (see Figure 2, Figure 3, and Figure 4). The relevant data, with the greatest contribution (>80%) of the total impacts, correspond to generic data representing the aluminium coils that form the external and internal skin of the panels.

Within the manufacturing process of aluminium coils, the data with the highest contribution corresponds to primary aluminium, and to a lesser extent to surface coating.

The processes of transport and treatment of residues hardly present any contribution to all environmental indicators.

4. REFERENCES

Environmental profile of building elements. OVAM: Public Waste Agency Flanders Jan. 2018

Aluminium sheet (Environmental profile report-Life. Cycle inventory data for aluminium production and transformation process in Europe, February 2018)

Aluminium Foil (Environmental profile report-Life. Cycle inventory data for aluminium production and transformation process in Europe, February 2018)

Scrap remelting (Environmental profile report-Life. Cycle inventory data for aluminium production and transformation process in Europe, February 2018)

ISO 14044:2006) Environmental management -- Life cycle assessment -- Requirements and guidelines (2006)

(ISO 14025:2006) Environmental labels and declarations-Type III environmental declarations- principles and procedures. (2006)

GPI, General Programme Instructions for the International EPD® System V3. 01 (2019-09-18)

EN 15804:2012+A2:2019, Sustainability of construction works. Environmental product declarations. Core rules for the product category of construction products.

PCR 2019:14, Construction products V1.1 (2024-12-20)



